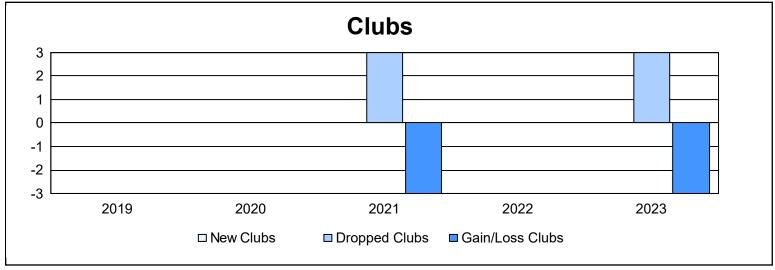
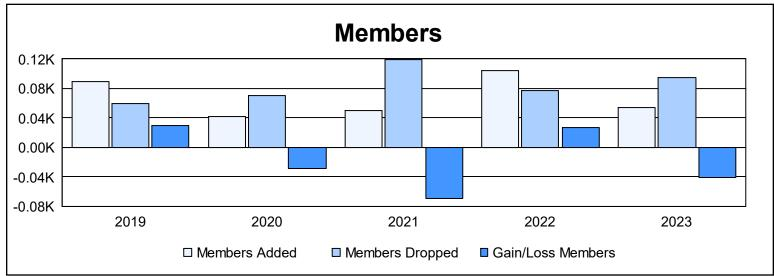
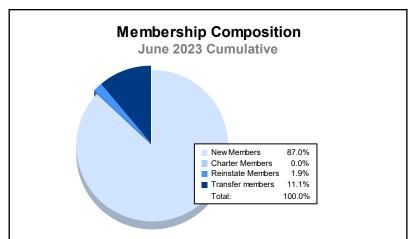
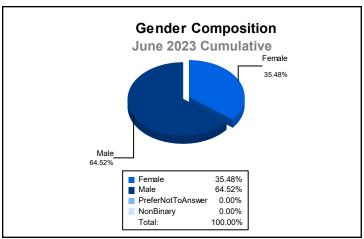
District 8 O As of June 2023 Cumulative

Year	New Clubs	Dropped Clubs	Gain/ Loss Clubs	New Members	Charter Members	Reinstate Members	Transfer Members	Total Member Added	Total Members Dropped	Gain/ Loss Members
2018-2019	0	0	0	68	0	20	2	90	60	30
2019-2020	0	0	0	37	0	4	1	42	70	-28
2020-2021	0	3	-3	25	0	25	0	50	119	-69
2021-2022	0	0	0	49	2	52	1	104	77	27
2022-2023	0	3	-3	47	0	1	6	54	95	-41
Average	0	1	-1	45	0	20	2	68	84	-16









MBR0065 Page 2 of 2 5/10/2024 0:27:30PM